

Campbell Systematic Reviews

2005:6

First published: 8 January, 2003 Last updated: 10 July, 2005

Effects of Correctional Boot Camps on Offending

David B. Wilson, Doris L. MacKenzie, Fawn Ngo Mitchell



Colophon

Title Effects of correctional boot camps on offending

Institution The Campbell Collaboration

Authors Wilson, David B.

MacKenzie, Doris L. Mitchell, Fawn Ngo

DOI 10.4073/csr.2005.6

No. of pages 42

Last updated 10 July, 2005

Citation Wilson DB, MacKenzie DL, Mitchell FN. Effects of correctional boot camps

on offending.

Campbell Systematic Reviews 2005:6

DOI: 10.4073/csr.2005.6

Copyright © Wilson et al.

This is an open-access article distributed under the terms of the Creative Commons Attribution License, which permits unrestricted use, distribution, and reproduction in any medium, provided the original author and source are

credited.

Keywords

Contributions None stated.

Support/Funding Jerry Lee Foundation

Potential Conflicts

of Interest

Drs. MacKenzie and Wilson, Ms. Kider, and Mrs. Mitchell have no financial interest in any existing or planned boot camp program. Dr. MacKenzie has argued in prior publications that boot camps are ineffective, at least in the absence of therapeutic elements and aftercare components. Thus, the only potential conflict of interest is consistency with prior scholarly publications. The research team strived to interpret the results without prejudice.

Corresponding

David B. Wilson

author

Administration of Justice Program

George Mason, University 10900 University Blvd., MS 4F4 Manassas, VA 20110-2203

USA

E-mail: dwilsonb@gmu.edu

Campbell Systematic Reviews

Editors-in-Chief Mark W. Lipsey, Vanderbilt University, USA

Arild Bjørndal, Norwegian Knowledge Centre for the Health Services &

University of Oslo, Norway

Editors

Crime and Justice David B. Wilson, George Mason University, USA

Education Chad Nye, University of Central Florida, USA

Ralf Schlosser, Northeastern University, USA

Social Welfare Julia Littell, Bryn Mawr College, USA

Geraldine Macdonald, Queen's University, UK & Cochrane Developmental,

Psychosocial and Learning Problems Group

Managing Editor Karianne Thune Hammerstrøm, The Campbell Collaboration

Editorial Board

Crime and Justice David Weisburd, Hebrew University, Israel & George Mason University, USA

Peter Grabosky, Australian National University, Australia

Education Carole Torgerson, University of York, UK

Social Welfare Aron Shlonsky, University of Toronto, Canada

Methods Therese Pigott, Loyola University, USA

Peter Tugwell, University of Ottawa, Canada

The Campbell Collaboration (C2) was founded on the principle that systematic reviews on the effects of interventions will inform and help improve policy and services. C2 offers editorial and methodological support to review authors throughout the process of producing a systematic review. A number of C2's editors, librarians, methodologists and external peer-reviewers contribute.

The Campbell Collaboration P.O. Box 7004 St. Olavs plass

0130 Oslo, Norway

www.campbellcollaboration.org

Effects of Correctional Boot Camps on Offending *

David B. Wilson[†]

Doris L. MacKenzie[‡]

Fawn Ngo Mitchell §

February 12, 2008

^{*}This work is a Campbell Collaboration systematic review and was supported in part by a grant from the Jerry Lee Foundation. Cite as: Wilson, D. B., MacKenzie, D. L, & Mitchell, F. N. (2005). *Effects of Correctional Boot Camps on Offending.* A Campbell Collaboration systematic review, available at: http://www.aic.gov.au/campbellcj/reviews/titles.html

[†]Administration of Justice Program, 10900 University Blvd., MS 4F4, George Mason, University, Manassas, VA 20110-2203, dwilsonb@gmu.edu.

[‡]Department of Criminology and Criminal Justice, 2220 LeFrak Hall, University of Maryland, College Park, MD 20742-8235, 301.405.3008(w), dmacken@crim.umd.edu.

[§]University of Maryland, College Park.

Abstract

Background: Correctional boot camps were first opened in United States adult correctional systems in 1983. Since that time they have rapidly grown, first within adult systems and later in juvenile corrections, primarily within the United States. In the typical boot camp, participants are required to follow a rigorous daily schedule of activities including drill and ceremony and physical training, similar to that of a military boot-camp. Punishment for misbehavior is immediate and swift and usually involves some type of physical activity like push-ups. Boot-camps differ substantially in the amount of focus given to the physical training and hard labor aspects of the program versus therapeutic programming such as academic education, drug treatment or cognitive skills.

Objectives: To synthesize the extant empirical evidence on the effects of boot-camps and boot camp like programs on the criminal behavior (e.g., post-release arrest, conviction, or reinstitutionalization) of convicted adult and juvenile offenders.

Search Strategy: Numerous electronic databases were searched for both published an unpublished studies. The keywords used were: boot camp(s), intensive incarceration, and shock incarceration. We also contacted U.S and non-U.S. researchers working in this area requesting assistance in locating additional studies. The final search of these sources was completed in early December of 2003.

Selection Criteria: The eligibility criteria were (a) that the study evaluated a correctional boot camp, shock incarceration, or intensive incarceration program; (b) that the study included a comparison group that received either probation or incarceration in an alternative facility; (c) that the study participants were exclusively under the supervision of the criminal or juvenile justice system; and (d) that the study reported a post-program measure of criminal behavior, such as arrest or conviction.

Data Collection and Analysis: The coding protocol captured aspects of the research design, including methodological quality, the boot-camp program, the comparison group condition, the participant offenders, the outcome measures and the direction and magnitude of the observed effects. All studies were coded by two independent coders and all coding differences were resolved by Drs. MacKenzie or Wilson. Outcome effects were coded using the odds-ratio and meta-analysis was performed using the random effects model.

Main Results: Thirty-two unique research studies met our inclusion criteria. These studies reported the results from 43 independent boot-camp/comparison samples. The random effects mean odds-ratio for any form of recidivism was 1.02, indicating that the likelihood that boot camp participants recidivating

was roughly equal to the likelihood of comparison participants recidivating. This overall finding was robust to the selection of the outcome measure and length of follow-up. Methodological features were only weakly related to outcome among these studies and did not explain the null findings. The overall effect for juvenile boot camps was slightly lower than for adult boot camps. Moderator analysis showed that studies evaluating boot-camp programs with a strong treatment focus had a larger mean odds-ratio than studies evaluating boot camps with a weak treatment focus.

Conclusions: Although the overall effect appears to be that of "no difference," some studies found that boot camp participants did better than the comparison, while others found that comparison samples did better. However, all of these studies had the common element of a militaristic boot camp program for offenders. The current evidence suggests that this common and defining feature of a boot-camp is not effective in reducing post boot-camp offending.

Contents

1	Background for the Review	7
2	Objectives of the Review	8
3	Methods 3.1 Criteria for inclusion and exclusion of studies in the review 3.2 Search strategy for identification of relevant studies 3.3 Description of methods used in the component studies 3.4 Criteria for determination of independent findings 3.5 Details of study coding categories 3.6 Statistical procedures and conventions 3.7 Treatment of qualitative research	8 9 9 10 10 11 11
4	Findings 4.1 Description of Eligible Studies 4.2 Overall Mean Effects Across Studies 4.3 Analysis of Moderator Effects 4.3.1 Method Characteristics 4.3.2 Offender Characteristics 4.3.3 Boot Camp Program Characteristics	12 12 14 14 16 17
5	Conclusion	18
6	Plans for Updating the Review	20
7	Acknowledgments	20
8	Statement Concerning Conflict of Interest	20
9	References	20
10	Studies Included in Systematic Review	23
11	Tables	27
12	Figures	37

List of Tables

1	Overall Mean Odds-Ratio by Outcome Type	27
2	Mean Odds-Ratio and 95% Percent Confidence Interval by Method	
	Variables	28
3	Mean Odds-Ratio and 95% Percent Confidence Interval by Offender	
	Characteristics	29
4	Mean Odds-Ratio and 95% Percent Confidence Interval by Program	
	Characteristics	30
5	Method Variables by Study	31
5	Method Variables by Study	32
6	Sample Variables by Study	33
6	Sample Variables by Study	34
7	Treatment Variables by Study	35
7	Treatment Variables by Study	36

List of Figures

1	Odds-Ratio and 95% Confidence Interval for Any Recidivism (most	
	general outcome)	38
2	Odds-Ratio and 95% Confidence Interval for Arrest Only Outcome	
	Measures	39
3	Odds-Ratio and 95% Confidence Interval for Conviction Only Out-	
	come Measures	40
4	Odds-Ratio and 95% Confidence Interval for Reinstitutionalization	
	Outcome Measures	41
5	Odds-Ratio and 95% Confidence Interval for All Crime Outcome	
	Measures (composite)	42

1 Background for the Review¹

Correctional boot camps, frequently called shock or intensive incarceration, were first opened in adult correctional systems in Georgia and Oklahoma in 1983. Since that time they have rapidly grown, first within adult systems and later in juvenile corrections. Today, correctional boot camps exist in federal, state and local juvenile and adult jurisdictions in the United States.

In the typical boot camp, participants are required to follow a rigorous daily schedule of activities including drill and ceremony and physical training. They arise early each morning and are kept busy most of the day. Correctional officers are given military titles and participants are required to use these titles when addressing staff. Staff and inmates are required to wear uniforms. Punishment for misbehavior is immediate and swift and usually involves some type of physical activity like push-ups. Frequently, groups of inmates enter the boot camps as squads or platoons. There is often an elaborate intake ceremony where inmates are immediately required to follow the rules, respond to staff in an appropriate way, stand at attention and have their heads shaved. Many programs have graduation ceremonies for those who successfully complete the program, and family members and others from the outside public frequently attend the graduation ceremonies.

The camps for adjudicated juveniles differ somewhat from the adult camps. Less emphasis is placed on hard labor and, as required by law, the camps provide juveniles with academic education. Juvenile camps are also apt to provide more therapeutic components. However, in many other aspects the juvenile camps are similar to adult camps with rigorous in-take procedures, shaved heads, drill and ceremony, physical training, immediate physical punishment for misbehavior (e.g., push-ups), and graduation ceremonies.

While there are some basic similarities among the correctional boot camps, the programs differ greatly in other aspects (MacKenzie and Hebert, 1996). For example, the camps differ in the amount of focus given to the physical training and hard labor aspects of the program versus therapeutic programming such as academic education, drug treatment or cognitive skills. Some camps emphasize therapeutic programming; others focus on discipline and rigorous physical training. Programs also differ in whether they are designed to be an alternative to probation or to prison. In some jurisdictions judges sentence participants to the camps, in others, participants are identified by department of corrections personnel from those serving terms of incarceration. Another difference among programs is whether the residential phase is followed by an aftercare or re-entry program designed to assist the participants with adjustment to the community.

Despite their continuing popularity, correctional boot camps remain controversial. The debate primarily involves questions about the impact of the camps on

¹This section borrows heavily from MacKenzie, Wilson, and Kider (2001).

the adjustment and behavior of participants while they are in residence and after they are released. According to the advocates, the atmosphere of the camps is conducive to positive growth and change (Clark and Aziz, 1996; MacKenzie and Hebert, 1996). In contrast, critics argue that many of the components of the camps are in direct opposition to the type of relationships and supportive conditions that are needed for quality therapeutic programming (Andrews, Zinger, Hoge, Bonta, Gendreau, and Cullen, 1990; Gendreau, Little and Groggin 1996, Morash and Rucker, 1990; Sechrest 1989).

Research examining the effectiveness of the correctional boot camps has focused on various potential impacts of the camps. Some have examined whether the camps change participant's attitudes, attachments to the community or impulsivity (MacKenzie, Styve, Gover, and Wilson, 2001; MacKenzie and Shaw 1990, MacKenzie and Souryal, 1995). Others have examined the impact of the camps on the need for prison bed space (MacKenzie and Piquero 1994; MacKenzie and Parent, 1991). However, the research receiving the most interest appears to be that examining the impact of the camps on recidivism. Past reviews of this research, such as MacKenzie (1997), have concluded that boot camps are ineffective in reducing recidivism with the caveat that those boot camps that emphasize therapeutic activities and aftercare may be successful.

2 Objectives of the Review

The objective of this systematic review was to synthesize the extant empirical evidence (published or otherwise) on the effects of boot camps and boot camp like programs on the criminal behavior of convicted adult and juvenile offenders. The focus of this review was on the effectiveness of these programs with respect to recidivism. According to a survey of state correctional officials by Gowdy (1996), reduced correctional costs and recidivism were the primary goals of boot camps. This review did not examine research on the cost effects of these programs, nor did it review the potential secondary effects on outcomes such as antisocial attitudes.

3 Methods

3.1 Criteria for inclusion and exclusion of studies in the review

The scope of this review was experimental and quasi-experimental evaluations of boot camp and boot camp like programs for juvenile and adult offenders that utilized a comparison group. The eligibility criteria were (a) that the study evaluated a correctional boot camp, shock incarceration, or intensive incarceration program (i.e., a residential program for convicted offenders that incorporates a mili-

taristic environment and/or structured strenuous physical activity other than work); (b) that the study included a comparison group that received either probation or incarceration in an alternative facility, such as jail or prison (study design may be experimental or quasi-experimental; one-group research designs were not eligible); (c) that the study participants were exclusively under the supervision of the criminal or juvenile justice system (i.e., convicted of or adjudicated for an offense); and (d) that the study reported a post-program measure of criminal behavior, such as arrest or conviction (the measure may be based on official records or self-report and may be reported on a dichotomous or continuous scale). The form for evaluating the eligibility of studies is in Appendix A of the protocol (http://www.aic.gov.au/campbellcj/reviews/titles.html).

3.2 Search strategy for identification of relevant studies

Several strategies were used to identify studies, published or otherwise, that met the above criteria, including a keyword search of computerized databases, contact with authors working in this area, and examination of study registries. We searched the following databases: Criminal Justice Periodical Index, Dissertation Abstracts Online, Government Publications Office Monthly Catalog, Government Publications Reference File, NCJRS, PsychINFO, Sociological Abstracts, Social SciSearch, and U.S. Political Science Documents. The keywords used were: boot camp(s), intensive incarceration, and shock incarceration. Several of the searched databases index nonpublished works. We searched the Campbell Collaboration Social, Psychological, Educational and Criminological Trials Register. The final search of these sources was completed in early December of 2003. We also contacted U.S and non U.S. researchers working in this area requesting assistance in locating additional studies.

All references identified as potentially eligible for this review were be entered into a bibliographic database program created in FileMaker Pro(TM) by D. B. Wilson and J. H. Derzon specifically for use in managing bibliographies for meta-analysis. Identified documents were retrieved and two coders assessed eligibility through an examination of the full report.

3.3 Description of methods used in the component studies

The methods used by the studies included in this review were variations on a treatment versus comparison group research design with a post-test and possible follow-up measurement points. In all cases the participant samples were adjudicated juvenile delinquents or convicted adult offenders, a sample of whom participated in a boot camp program and a sample of whom participated in some other traditional correctional program, such as probation or short-term incarceration and

parole.

The studies were varied with respect to the method of constructing the comparison group. The types of the comparison groups used are detailed in the findings section.

All studies included in this review included a post-program measure of criminal recidivism, that is, criminal behavior. These were mostly dichotomous indicators of arrest, conviction, or reincarceration or more differentiated indicators that specify specific types of offenses or the frequency of offenses. A few studies also included self-report measures of criminal involvement (these were not used in the meta-analytic analyses).

A few studies reported other noncriminal behavior related outcomes. We did not code these ancillary outcomes.

3.4 Criteria for determination of independent findings

A complication in conducting a systematic review of studies in this area is that most studies reported multiple indicators of recidivism and recidivism indicators at multiple time points (e.g., 12 months post-program, 24 months post-program). The statistical methods outlined below require that the findings (effect sizes) be independent, that is, come from unique samples. Several strategies were be used to address this problem.

For each study, all findings related to criminal behavior were coded and entered into the data file. The data for each finding were used to compute an odds-ratio (the effect size for this review). Most studies reported data that allowed for the computation of multiple odds-ratios. Rather than simply average the odds-ratios within a study to arrive at a single odds-ratio per study for analysis, we applied a selection criteria that resulted in four sets of odds-ratios, one per study. The selection criteria gave preferences to general measures (all crime types, preferably excluding technical violations), longer follow-up periods, and odds-ratios adjusted for baseline differences. More details on the selection of independent sets of odds-ratios for analysis are presented below in the findings section.

3.5 Details of study coding categories

The coding protocol developed for this project is provided in Appendix B of the synthesis protocol (http://www.aic.gov.au/campbellcj/reviews/titles.html). The protocol recognized the nested nature of effects within studies and as such was hierarchical in nature. Any number of effects could be coded for any number of dependent variables for each program-comparison contrast contained within a study. See Lipsey and Wilson (2001) for a discussion of this issue.

The coding protocol captured aspects of the research design, including methodological quality, the boot camp program, the comparison group condition, the participant offenders, the outcome measures and the direction and magnitude of the observed effects. All studies were coded by two independent coders and all coding differences were resolved by Drs. MacKenzie or Wilson.

3.6 Statistical procedures and conventions

The primary effect of interest was recidivism or a return to criminal activity on the part of the offender after leaving the program. Recidivism data were most typically reported dichotomously. As such, the natural index of effectiveness is the odds-ratio (see Fleiss, 1994) and was the index of effect used in this review. One study reported recidivism on a continuous scale in addition to a dichotomous scale. These effect sizes were computed as standardized mean differences and transformed into an equivalent odds-ratio (see Lipsey and Wilson, 2001, page 198). The primary analyses used dichotomous indicators of recidivism.

The odds-ratio is an index of the failure (or success) of one condition relative to another. As such, an odds-ratio of 1 indicates that both conditions had an equal odds of failure. The odds-ratio from a study where the boot camp and comparison group recidivated at the same rate would equal 1. An odds-ratio greater than 1 indicates that the boot camp recidivated at a *lower* rate, whereas an odds-ratio less than 1 indicates that the boot camp recidivated at a *higher* rate. In this context, a negative effects is between 1 and 0 and a positive effects is between 1 and infinity.

The mean odds-ratio and homogeneity of effects across studies was computed using the inverse variance weight method. A random effects model was assumed and the random effects variance component was estimated using the methods outlined by DerSimonian and Laird (1986) and Raudenbush (1994). The computations were performed using macros written by D. B. Wilson and available for use with SAS, SPSS, and Stata (Lipsey and Wilson, 2001). The Stata version of these macros were used for all analyses reported below. These macros use the same methods of computation as those used by the Cochrane Collaborative MetaView program (Deeks, 1999).

3.7 Treatment of qualitative research

We did not include qualitative research in this systematic review. We would welcome any collaborator with expertise in the area of qualitative research to update this review with a synthesis of qualitative evaluations.

4 Findings

4.1 Description of Eligible Studies

The search strategy identified 152 potentially eligible studies, of which we were able to obtain copies of 144. Of these 144 documents, 43 meet our eligibility criteria. These 43 documents reported the results of 32 unique research studies. Most of these studies evaluated boot camps in the United States. One evaluated a Canadian program and one evaluated two separate programs in Great Britain.

Close to two-thirds (22) of these studies were reported in government reports. A quarter (eight) were reported in a peer-reviewed journal and (two) were only available as unpublished technical reports. Publication selection bias is unlikely to have a substantial affect on the results of this synthesis given the high percentage of grey literature (government and unpublished technical reports). This is supported by a trim-and-fill analysis that determined that no odds-ratios needed to be trimmed (Duval and Tweedie, 2000).

Three of the studies reported results from multiple treatment-comparison contrasts. MacKenzie and Souryal (1994) reported results for nine different geographic areas (states), eight of which were eligible for this synthesis. Farrington, et al. (2001) reported results from evaluations of two distinct boot camp type programs. Zhang (2000) reported the results of a matched comparison and an unmatched comparison group evaluation of the same boot camp program. The samples for these two evaluations from Zhang (2000) were distinct and as such both were coded and treated separately in the analyses below. The Florida Department of Juvenile Justice (1997) evaluation of the Polk County boot camp program reported results separately for boys and girls and this distinction was maintained in the results below. As a result of these multiple treatment-comparison contrasts in some studies, the 32 studies produced 43 independent samples for analysis. The independent treatment-comparison samples were the unit-of-analysis for this synthesis.

4.2 Overall Mean Effects Across Studies

The 43 treatment-comparison contrasts generated a total of 199 odds-ratios, with most studies reporting multiple outcomes. Only one odds-ratio could be computed from four studies and one study had 28 odds-ratios. Seventy-two percent of the studies had four or fewer odds-ratios. To maintain statistical independence, only a single odds-ratio (or composite odds-ratio) could be included in any aggregation (mean odds-ratio). The mean odds-ratios reported on each row of Table 1 handles the complexity of multiple effect sizes using a different method, as detailed below.

We identified what we judged to be the most general measure of recidivism within a study. Our criteria gave preference to measures of arrest over conviction

and conviction over reinstitutionalization. Measures that included all crimes, excluding technical violations, were preferred over measures that were specific to one type of crime, such as property offenses or drug use. When a general measure of crime was reported for multiple follow-up periods, such as 12-months, 24-months, and 36-months, the longest follow-up that maintained at least 90 percent of the baseline sample was used. Although longer follow-up periods provide a more robust assessment of the effectiveness of a boot camp, we did not want to select oddsratios that were compromised by attrition when an uncompromised odds-ratio was available from that study. We also selected odds-ratios that were adjusted for baseline covariates (e.g., via a logistic regression model) over unadjusted odds-ratios. Finally, we used only dichotomous indicators of recidivism. Only a few studies reported continuous measures of recidivism and all of these studies also reported the recidivism dichotomously. This selection process produced a single odds-ratio per treatment-comparison contrast. The random effects mean odds-ratio for this subset of odds-ratios, labeled "Any Recidivism" in Table 1, was 1.02, indicating that the likelihood that boot camp participants recidivating was roughly equal to the likelihood of comparison participants recidivating. The distribution was heterogeneous, indicating more variability than would be expected due to sampling error alone, raising the plausibility that the effect of boot camps is moderated by study characteristics. However, the overall results suggest no general reduction in recidivism attributable to boot camps.

To ensure that these overall findings weren't biased as a result of our preference for odds-ratios representing arrest over conviction over reinstitutionalization, we analyzed each type of outcome indicator separately. Within each type, we selected a single odds-ratio using the same criteria as above, that is, the most general and longest follow-up with at least 90 percent of the baseline sample. The mean odds-ratio for each of these outcome indicator types is also presented in Table 1. Our preference clearly selected the effects that were, on average, smaller in magnitude. The affect on our overall results, however, appears to be modest. All three mean odds-ratios were near 1 (a no difference effect) and none were statistically significant. We believe that, of these three, arrest is the better outcome indicator, as it is the least likely to be influenced by criminal justice system actors, such as prosecutors and judges. A judge's decision to sentence an offender to jail or prison (reinstitutionalize) may be influenced by whether that offender had previously been incarcerated in a boot camp facility. Arrest, while not a perfect measure of criminal involvement, is less likely to be influenced by an offenders prior status (i.e., boot camp or prison).

The above analyses still do not make use of all of the outcomes reported in the studies. The final row in Table 1, labeled "All Crime Outcomes," is based on a composite within study odds-ratio. All odds-ratio within a treatment-comparison contrast were averaged (simple average). Because the composite odds-ratio should be

more precise than the individual odds-ratios, the composite inverse variance weight was the maximum weight across the average odds-ratios. This assumption, while reasonable, will not always be true (e.g., when precision within study varies substantially). The mean odds-ratio across studies for this composite effect size was 1.00 and statistically non-significant.

Finally, we assessed the affect of selecting the odds-ratio reflecting the longest follow-up period on the results. It is plausible that boot camps have a short term effect on criminal behavior that diminishes over time and if this were the case our selecting the longest follow-up would skew the results towards finding a null effect. Therefore, we re-ran the above analyses using the first available post program results. The results (not shown) were quite similar. Thus, our initial analysis appears robust to the method of selecting recidivism outcomes.

Figures 1 through 5 show forest plots for each of these effect size distributions. These figures clearly show a central tendency that centers around a no difference finding (odds-ratio = 1) with some studies finding positive effects and others finding negative effects. The following section explores potential study features that may account for these differences across studies.

4.3 Analysis of Moderator Effects

The analysis reported above did not address the possibility that certain types of boot camps may be effective (or harmful) and others not or the effectiveness (or harmfulness) may interact with offender characteristics. Additionally, the overall analysis did not address the methodological soundness of the evidence and the potential influence of methodological features on observed results. The moderator analyses will address these issues to the extend possible given the typically limited descriptive information regarding the nature of the boot camp program and offender sample. The moderator analysis will examine the influence of method, offender, and treatment characteristics on observed results.

4.3.1 Method Characteristics

The collection of studies included in this systematic review varied substantially with respect to methodological rigor. Before examining the relationship between substantive features (e.g., offender and treatment characteristics) and outcome it is important to establish that the findings are not biased as a result of methodological variations.

Table 2 shows the mean odds-ratio by several method features, such as whether the study used random assignment to conditions and whether it included program dropouts in the analysis (Table 5 shows how each study was coded on these variables). At issue is whether the overall conclusion of no effect is robust to the method differences across studies. Studies that used random assignment observed a smaller

overall effect, although the difference was trivial and not statistically significant. It is important to note that three of these four random assignment studies suffered methodological weaknesses that undermined the random assignment, such as excluding boot camp program dropouts from the analysis (three of the four) or severe overall or differential attrition (two of the four). For our purpose, overall attrition was loss of participants in both conditions such that external validity is compromised; differential attrition was unequal attrition between conditions. The exclusion of dropouts for three of the four randomized designs should have upwardly biased the results. The boot camp dropouts were unlikely to be a random subset of the boot camp participants, potentially biasing the results. Thus, the negative overall effect was surprising and gives weight to the conclusion that boot camp programs are ineffective relative to the existing alternatives to which they were compared.

Among the studies that did not use random assignment to conditions, roughly two-thirds employed matching or statistical controls to improve the comparability between the boot camp and comparison samples. The results from these higher quality quasi-experimental designs were essentially the same as from those quasi-experimental studies that did not employ matching or statistical controls. Similarly, a prospective research design that tracks participants at or before entry into the boot camp and comparison condition produced results that were, on average, essentially the same as post hoc designs that relied on archival data.

Many evaluations of boot camps exclude from their final analysis boot camp participants who failed to graduate or otherwise complete the program. Although this may seem reasonable, given that they did not receive the "full dose" of the boot camp, this approach is widely known to compromise the research design. Boot camp dropouts are likely to differ from those who completed the program in ways that related to recidivism. Without the ability to identify which comparison group participants would have dropped-out of the boot camp had they gone, any analysis that excludes them is likely to be biased. Surprisingly, the results from studies that included dropouts in the analysis (or provided us with data that allowed us to compute an effect size that included the dropouts) observed a slightly larger mean effect size (see Table 2). Thus, this potentially serious source of bias does not appear to have affected the overall finding of the ineffectiveness of boot camps.

A strong research design can be compromised by sample attrition. Attrition may occur roughly equally across both conditions or may affect one condition more than the other. The former, referred to here as overall attrition, reduces the generalizability of the findings, assuming that the same types of offenders were lost from both conditions. The latter, referred to here as differential attrition, reduces the comparability of the two conditions, potentially biasing the estimate of the effectiveness of the program. Studies that had apparent problems with attrition, either overall or differential, had slightly smaller odds-ratios, on average, than studies that did not.

Also reported in Table 2 is the nature of the comparison group. The most com-

mon comparison groups are jail, prison, or residential treatment. The latter are all studies of adolescent boot camps. The studies that used a jail or prison as a comparison group observed a small positive boot camp effects. The three studies that used a probation sample as a comparison and two studies in the "other" category observed rather large negative effects. Given the small number of studies in each category, little weight should be given to these potentially anomalous findings.

The above moderator analyses were re-run using the first post program oddsratio (results not shown), rather than the longest follow-up available. The results were quite similar with no important differences.

Taken together, the finding of the ineffectiveness of boot camps at reducing recidivism appears robust to methodological differences across studies. Furthermore, methodological features were only weakly related to outcomes among these studies.

4.3.2 Offender Characteristics

Studies typically provided limited information regarding the characteristics of the offenders in the boot camp and comparison programs. Most of the samples were exclusively male, with only two studies examining the effects of female only boot camps, and seven studies evaluating mixed gender boot camps. Eight studies made no mention of the gender of the sample. In the analyses below, we assumed in these cases that the sample was all male. The average effect did not vary substantially by gender (see Table 3). There was a very small negative effect for the two studies that evaluated female only boot camps. There is not enough evidence at present, however, to make any conclusion regarding differential effects of boot camps for male and female offenders.

Correctional boot camps were initially created for adult offenders with juvenile boot camps developing later. Thus, it was not surprising that there were more evaluations of adult boot camps than juvenile programs. The overall effect for juvenile boot camps was slightly lower than for adult boot camps, although the difference was not statistically significant (compare totals for juveniles and adults in Table 3). Furthermore, juvenile boot camps that restricted their population to non-violent/non-person offenders observed slightly larger effects than boot camps with a more diverse and mixed offender population (broader range of offense types and more extensive criminal histories), although the difference was small and statistically nonsignificant. Table 6 shows how each study was coded on these variables.

The above moderator analyses were re-run using selecting the first post program odds-ratio (results not shown). The results were quite similar with no important differences.

4.3.3 Boot Camp Program Characteristics

Dominant features of boot camps are physical exercise, military drill, and ceremony, all carried out in the context of strict discipline. The distribution of effects across studies suggests that there is no general positive effect of boot camps; that is, the common features of boot camps do not appear beneficial. Many boot camps, however, incorporate other traditional rehabilitative programs, such as drug abuse treatment, vocational education, and aftercare transition assistance. These expressly rehabilitative components may add value to a boot camp program, producing a beneficial effect for the offenders. Table 4 shows the mean odds-ratio by features of the boot camp program and does so separately for juvenile and adult boot camps (Table 7 shows how each study was coded on these variables).

Coding the program characteristics was difficult. Descriptions of the rehabilitative component of the boot camps were seriously lacking in most reports. A particular treatment component, such as drug treatment, was coded as present if the written report made any mention of that treatment component. We were unable to identify the quality of the components based on the descriptions given in the reports.

Of the program characteristics examined, only counseling as an integral component of the boot camp program was appreciably related to the mean odds-ratio. This difference was statistically significant for the juvenile boot camp programs. Juvenile boot camp programs without a counseling component had a negative overall impact (higher rates of recidivism). This difference was reduced when statistically adjusting for methodological features using a meta-analytic regression model, suggesting that the finding might not be robust to methodological variation across studies. Furthermore, this finding is based on only three juvenile boot camp programs without a counseling component. Small statistically nonsignificant differences in the expected direction were also observed for the incorporation of an aftercare component, drug treatment, and academic programming (adult only). These findings were robust to the selection of the longest follow-up period, that is, the findings were replicated (results not shown) when the first post program odds-ratio was used.

It was not possible to clearly disentangle the various effects of program components given that boot camp programs tend to include a mix of vocational, educational, and psychosocial programming. To try to better assess the potential effectiveness of incorporating these therapeutic elements into a boot camp, we rated boot camps as having either a primary or secondary emphasis on treatment. The boot camp program was judged as having a primary rehabilitative emphasis if the report described the boot camp in that way or if a substantial portion of each day was spent in traditionally rehabilitative type programs (e.g., counseling, education, drug treatment) rather than physical exercise, military drill, and ceremony. These judgments were often difficult to make. The results show that studies evaluating boot camp programs with a strong treatment focus had a larger mean odds-ratio than

studies evaluating boot camps with a weak treatment focus. The difference favored the programs that had a more intensive rehabilitative focus (1.10 versus 0.90 for primary versus secondary rehabilitative focus, respectively, for both adult and juvenile boot camps), although the difference was not statistically significant (p = .11). The results are essentially the same using the firs post program odds-ratio, rather than the longest follow-up (results not shown). Thus, the data do not allow for a strong conclusion regarding the additive benefit of a rehabilitative emphasis.

5 Conclusions²

This systematic review addressed the question: Are correctional boot camps effective at reducing criminal behavior among offenders? It should be clear from the discussion thus far that boot camp is a general term for a category of correctional programs that vary substantially from one-to-another. All boot camps, however, do have a common set of features that include the militaristic atmosphere, a rigorous and rigid daily schedule that includes physical training or labor, and strict discipline. We believe it is meaningful to ask whether this common component of boot camps is effective and should inform the policy debate regarding the continued funding, use, and proliferation of these programs.

Advocates and critics of boot camps are likely to be disappointed by this review. Advocates of the program expect the programs to successfully reduce the future criminal activities of adults and juveniles. Critics argue that boot camps are poorly conceived as therapeutic programs and they will not reduce recidivism and may actually have the opposite effect by increasing criminal activities. Our results do not support either side of this argument. Correctional boot camps are neither as good as the advocates expect nor as bad as the critics hypothesize.

Although the overall effect appears to be that of "no difference," some studies found that boot camp participants did better than the comparison, while others found that comparison samples did better. There are many plausible reasons for these differences, including methodological variation across studies, differential effectiveness for various offender groups, and differences in the nature of the boot camps themselves. Our examination of the methodological variables showed that no single methodological feature accounted for much variation in effect, and there was no clear bias across method features. Therefore, the failure to establish that boot camps were effective or harmful does not appear to be the result of the inclusion of methodologically weak studies.

The primary studies provided limited information on the offender characteristics. Most evaluations conducted to date have been of either all male boot camps

²This section borrows heavily from Wilson and MacKenzie (2005) and MacKenzie, Wilson, and Kider (2001).

or mostly all male boot camps. Although the two evaluations of female only boot camps produced slightly negative findings, the difference in findings across different gender mixes was small and statistically unstable given the small number of studies with female samples. Comparing juvenile and adult samples and non-violent samples with mixed samples showed no apparent interaction between the effectiveness (or lack there of) of boot camps and offender characteristics.

Advocates for boot camps will point out that not all boot camps are alike. We were able to code and analyze the impact of six program boot camp characteristics. These characteristics were limited to general information about the presence or absence of a programmatic component, such as aftercare treatment. We assume the quality and intensity of these components may differ greatly and data was insufficient to permit coding of such distinctions. For example, some programs consider Narcotics Anonymous (NA) or Alcoholics Anonymous (AA) meetings to be drug treatment, whereas others provided a more intensive drug treatment experience using a Therapeutic Community-type model.

The potential impact of the programmatic differences discussed above on recidivism cannot be overlooked. Our ability to disentangle these potential effects was limited. We did find, however, larger positive effects for boot camp programs that incorporated counseling and, more generally, for programs that had a primary focus on therapeutic programming beyond discipline, physical training, and military drill and ceremony. These findings, however, were not statistically significant for the full sample of studies and as such, this pattern may reflect chance variation. Further research is clearly needed to establish whether a rehabilitative emphasis within a boot camp is an effective combination.

What do these findings mean? All of these studies had the common element of a militaristic boot camp program for offenders. We reason that if this common component across studies is truly effective at reducing the future criminal behavior of offenders, then we would expect to see a distribution of effects that is positive, on average. That is, if a militaristic atmosphere, strict discipline, and rigorous physical exercise are beneficial, then the boot camp samples would have shown lower rates of recidivism than the comparison samples, even though the effects may have varied substantially due to other programmatic elements incorporated into the boot camp programs. This is not what we found. Thus, the extant evidence suggests that the military component of boot camps is not effective in reducing post boot camp offending.

Should boot camps be abolished? Although this review questions the effectiveness of boot camps as a correctional practice, the evidence also suggests that they are no worse than the alternatives examined in these studies (e.g., jail and prison time). The large variation in the distribution of effects suggests that effective treatment components, such as those identified by other meta-analyses (Andrews et al., 1990; Gendreau and Ross, 1987; Lipsey, 1992; Lipsey and Wilson, 1998), may be

added to boot camps, resulting in an effective program. We do not know whether effective correctional programming is more (or less) effective within the boot camp environment than when provided within a prison or as an adjunct to probation. Furthermore, boot camps may have other benefits, such as reduced need for prison beds (e.g., MacKenzie and Piquero, 1994; MacKenzie and Parent, 1991) or improved prosocial attitudes, attachment to community or reduced impulsivity (MacKenzie et al., 2001; MacKenzie and Shaw, 1990; MacKenzie and Souryal, 1995). Justifying the adoption or continued use of boot camps should not, however, be made on claims of their potential to reduce crime within a community.

6 Plans for Updating the Review

We plan to update this review every three years in accordance with Campbell Collaboration guidelines.

7 Acknowledgments

We would like to thank the Jerry Lee Foundation for partial support of this project.

8 Statement Concerning Conflict of Interest

Drs. MacKenzie and Wilson, Ms. Kider, and Mrs. Michell have no financial interest in any existing or planned boot camp program. Dr. MacKenzie has argued in prior publications that boot camps are ineffective, at least in the absence of therapeutic elements and aftercare components. Thus, the only potential conflict of interest is consistency with prior scholarly publications. The research team strived to interpret the results without prejudice.

9 References

- Andrews, D. A., Zinger, I., Hoge, R. D., Bonta, J., Gendreau, P., and Cullen, F. T. (1990). Does Correctional Treatment Work? A Clinically Relevant and Psychologically Informed Meta-Analysis. *Criminology*, 28, 369–404.
- Clark, C. L., & Aziz, D. W. (1996). Shock Incarceration in New York State: Philosophy, Results, and Limitations. In D. L. MacKenzie & E. E. Hebert (Eds.), *Correctional Boot Camps: A Tough Intermediate Sanction*. Washington, DC: National Institute of Justice.

- Deeks, J. (1999). *Statistical Methods Programmed into MetaView, Version 4*. The Cochrane Collaborative. Available on-line at www.cochrane.org.
- DerSimonian, R., & Laird, N. (1986). Meta-Analysis in Clinical Trials. *Controlled Clinical Trials*, 7, 177–188.
- Duval, S. & Tweedie, R. (2000). A nonparametric "trim and fill" method of accounting for publication bias in meta-analysis. *Journal of the American Statistical Association (JASA)*, 95(449), 89–98.
- Fleiss, J. L. (1994). Measures of Effect Size for Categorical Data. In H. Cooper & L. V. Hedges, *The Handbook of Research Synthesis*. New York: Russell Sage.
- Gendreau, P., Little, T., & Groggin, C. (1996). A Meta-analysis of the Predictors of Adult Offender Recidivism: What Works! *Criminology*, *34*, 575–607.
- Gendreau, P & Ross, R. R. (1987). Revivification of rehabilitation: Evidence from the 1980's. *Justice Quarterly*, 4, 349–407.
- Gowdy, V. B. (1996). Historical Perspective. In D. L. MacKenzie & E. E. Hebert (Eds.), *Correctional Boot Camps: A Tough Intermediate Sanction*. Washington, DC: National Institute of Justice.
- Lipsey, M. (1992). Juvenile delinquency treatment: A meta-analytic inquiry into the variability of effects. In T. D. Cook, H. Cooper, D. S. Cordray, H. Hartmann, L. V. Hedges, R. J. Light, T. A. Louis, & F. Mosteller (Eds.), *Meta-Analysis for Explanation: A Casebook* (pp. 83–127). New York, NY: Russell Sage Foundation.
- Lipsey, M. W., & Wilson, D. B. (1998). Effective intervention for serious juvenile offenders: A synthesis of research. In R. Loeber & D. Farrington (Eds.), *Serious and violent juvenile offenders: Risk factors and successful interventions* (pp. 313–345). Thousand Oaks: Sage.
- Lipsey, M. W., & Wilson, D. B. (2001). *Practical Meta-Analysis*. Thousand Oaks, CA: Sage.
- MacKenzie, D. L. (2000). Reducing The Criminal Activities of Known Offenders and Delinquents: Crime Prevention in the Courts and Corrections. In L. W. Sherman, D. P. Farrington, B. C. Welsh, & D. L. MacKenzie (Eds.), *Evidence-based Crime Prevention*. Harwood Academic Publishers, United Kingdom.
- MacKenzie, D. L. (1997). Criminal Justice and Crime Prevention. In L. W. Sherman et al. (Eds.), *Preventing Crime: What Works, What Doesn't, What's Promising (A Report to the United States Congress)*. College Park, MD: Department of Criminology and Criminal Justice, University of Maryland.
- MacKenzie, D. L., & Herbert, E. E. (Eds.) (1996). *Correctional Boot Camps: A Tough Intermediate Sanction*. Washington, DC: National Institute of Justice.
- MacKenzie, D. L., & Parent, D. (1992). Boot Camp Prisons for Young Offenders. In J. M. Byrne, A. J. Lurigio, & J. Petersilia (Eds.), *Smart Sentencing: The Emergence of Intermediate Sanctions*. Newbury Park, CA: Sage Publications.

- MacKenzie, D. L., & Piquero, A. (1994). The Impact of Shock Incarceration Programs on Prison Crowding. *Crime and Delinquency*, 40, 222–249.
- MacKenzie, D. L., Shaw, J. W., & Gowdy, V. B. (1990). Evaluation of Shock Incarceration in Louisiana, Executive Summary. Washington, DC: National Institute of Justice.
- MacKenzie, D. L., Souryal, C. (1994). *Multi-Site Evaluation of Shock Incarceration: Executive Summary*. Washington, DC: National Institute of Justice.
- MacKenzie, D. L., Styve, G. J., Gover, A. R., & Wilson, D. B. (2001). The Impact of Boot Camps and Traditional Institutions on Juvenile Residents: Adjustment, Perception of the Environment and Changes in Social Bonds, Impulsivity, and Antisocial Attitudes. *Journal on Research in Crime & Delinquency*, 38, 279–313.
- MacKenzie, D. L., Wilson, D. B., & Kider, S. (2001). Effects of Correctional Boot Camps on Offending. *Annals of the American Academy of Political & Social Science*, 578, 126–143.
- Morash, M., & Rucker, L. (1990). A Critical Look at the Idea of Boot Camp as a Correctional Reform. *Crime & Delinguency*, *36*, 204–222.
- Sechrest, D. D. (1989). Prison "Boot Camps" Do Not Measure Up. *Federal Probation*, *53*, 15-20.
- Wilson, D. B., & MacKenzie, L. D. (In press). Correctional boot camps and offending. In B. C. Welsh & D. P. Farrington, *Preventing crime: What works for children, offenders, victims, and places*. Belmont, CA: Wadsworth.

10 Studies Included in Systematic Review

- Aloisi, M. & LeBaron, J. (2001). *The Juvenile Justice Commission's Stabilization and Reintegration Program: An Updated Recidivism Analysis*. New Jersey: New Jersey Department of Law & Public Safety Research and Evaluation Unit.
- Austin, J., Jones, M., & Bolyard, M. (1993). Assessing the impact of a county operated boot camp: Evaluation of the Los Angeles county regimented inmate diversion program. San Francisco, CA: National Council on Crime and Delinquency. (NCJRS Document Reproduction Service No. 154401)
- Bottcher, J., & Ezell, M. E. (2004). *Examining the effectiveness of boot camps: A randomized experiment with a long-term follow-up*. Unpublished manuscript, Western Oregon University, Monmouth, OR. [Supplemental to California Department of the Youth Authority, 1997]
- Boyles, C. E., Bokenkamp, E., & Madura, W. (1996). *Evaluation of the Colorado Juvenile Regimented Training Program*. Colorado: Colorado Department of Human Services, Division of Youth Corrections.
- Burns, J. C. (1994). A Comparative Analysis of the Alabama Department of Corrections Boot Camp Program (Doctoral dissertation, The University of Alabama, 1993). *Dissertation Abstracts International*, 55(2), 372–514. [Supplemental to Burns & Vito, 1995]
- Burns, J. C. & Vito, G.F. (1995). An impact analysis of the Alabama boot-camp program. *Federal Probation*, 59(1), 63–67.
- Burton, V. S., Marguart, J. W., Cuvelier, S. J., Alarid, L. F., & Hunter, R. J. (1993). A study of attitudinal change among boot camp participants. *Federal Probation*, *57*(3), 46–52. [Supplemental to Jones, 1996]
- California Department of the Youth Authority (1997). *LEAD: A Boot Camp and Intensive Parole Program; the Final Impact Evaluation* (Report to the California Legislature). Sacramento, California: California Department of the Youth Authority. (NCJRS Document Reproduction Service No. 175429)
- Camp, D. A. & Sandhu, H. S. (1995). Evaluation of female offender regimented treatment program (FORT). *Journal of the Oklahoma Criminal Justice Research Consortium*, 2, 50–57.
- Courtright, K. E. (1991). An overview and evaluation of shock incarceration in New York State. Unpublished master's thesis, Mercyhurst College, New York. [Supplemental to State of New York Department of Correctional Services Division of Parole, 2003]
- Farrington, D. P., Ditchfield, J., Hancock, G., Howard, P., Jolliffe, D., Livingston, M. S., & Painter, K. (2001). *Evaluation of two intensive regimes for young offenders*. London, UK: Home Office Research Study.
- Farrington, D. P., Hancock, G., Livingston, M. S., Painter, K. A., & Towl, G. J. (2000). Evaluation of intensive regimes for young offenders (Home Office Re-

- search Findings). London, ENGLAND: Home Office Research, Development and Statistics Directorate. [Supplemental to Farrington et al., 2001]
- Florida Department of Juvenile Justice (1996). *Manatee County sheriff's boot camp: A follow-up study of the first four platoons.* Tallahassee, FL: Author; Bureau of Research and Data. (NCJRS Document Reproduction Service No. 164891)
- Florida Department of Juvenile Justice (1996). *Pinellas County Boot Camp: A Follow-up Study of the First Five Platoons* (Research Rep. No. 33). Tallahassee, Florida: Bureau of Data and Research.
- Florida Department of Juvenile Justice (1997). *Bay County Sheriff's Office Boot Camp: A follow-up study of the first seven platoons* (Research Rep. No. 44). Florida: Bureau of Data and Research.
- Florida Department of Juvenile Justice (1997). *Martin County Sheriff's Office Boot Camp: A follow-up of the first four platoons* (Research Rep. No. 43). Florida: Bureau of Data and Research.
- Florida Department of Juvenile Justice (1997). *Polk County juvenile boot camp: A follow-up study of the first four platoons*. Tallahassee, FL: Florida Department of Juvenile Justice, Bureau of Research and Data. (NCJRS Document Reproduction Service No. 166092)
- Florida Department of Juvenile Justice (1997). *Polk County Juvenile Boot Camp-Female Program: A Follow-Up Study of the First Seven Platoons*. Polk County, Florida: Bureau of Data and Research.
- Florida Department of Juvenile Justice, Bureau of Research and Data (1996). *Leon County sheriff's department boot camp: A follow-up study of the first five platoons*. Tallahassee, FL: National Institute of Justice . (NCJRS Document Reproduction Service No. 171722)
- Flowers, G. T., Carr, T. S., & Ruback, R. B. (1991). *Special Alternative Incarceration Evaluation*. Atlanta, GA: Georgia Department of Corrections. (NCJRS Document Reproduction Service No. 132851)
- Gransky, L. A., & Jones, R. J. (1995). Evaluation of the post-release status of substance abuse program participants (September 1995). Chicago, IL: Illinois Criminal Justice Information Authority.
- Harer, M. D., & Klein-Saffran, J. (1996). An Evaluation of the Federal Bureau of Prisons Lewisburg Intensive Confinement Center Unpublished manuscript, Federal Bureau of Prisons, Research and Evaluation, Washington, DC.
- Holley, P. D. & Wright, D. E. (1995). Oklahoma's regimented inmate discipline program for males: Its impact on recidivism. *Journal of the Oklahoma Criminal Justice Research Consortium*, 2, 58–70. [Supplemental to Wright & Mays, 1998]
- Jones, M. (1996). Do boot camp graduates make better probationers? *Journal of Crime and Justice*, 19(1), 1–14.

- Jones, M. & Ross, D. L. (1997). Is less better? Boot camp, regular probation and rearrest in North Carolina. *American Journal of Criminal Justice*, 21(2), 147–161.
- Jones, R. J. (1998). Annual Report to the Governor and the General Assembly: Impact Incarceration Program. Springfield, IL: Illinois Department of Corrections.
- Kempinem, C. A. & Kurlychek, M. C. (2003). An outcome evaluation of Pennsylvania's Boot Camp: Does rehabilitative programming within a disciplinary setting reduce recidivism? *Crime and Delinquency*, 49, 581–602.
- Kempinem, C. A. & Kurlychek, M. C. (2001). *Pennsylvania's Motivational Boot Camp* (2000 Report to the Legislature). Quehanna, Pennsylvania: Pennsylvania Commission on Sentencing. [Supplemental to Kempinem & Kurlychek, 2003]
- MacKenzie, D. L., & Souryal, C. (1994). *Multi-site evaluation of shock incarceration: Executive summary*. Washington, DC: US Department of Justice/ NIJ. (NCJRS Document Reproduction Service No. 150736)
- MacKenzie, D. L., Brame, R., McDowall, D., & Souryal, C. (1995). Boot camp prisons and recidivism in 8 states. *Criminology*, *33*(3), 327–357. [Supplemental to MacKenzie & Souryal, 1994]
- MacKenzie, D. L., Souryal, C., Sealock, M., & Kashem, M. B. (1997). *Outcome study of the Sergeant Henry Johnson Youth Leadership Academy (YLA)*. Washington, DC: University of Maryland, National Institute of Justice, Office of Justice Programs, U.S. Department of Justice.
- Marcus-Mendoza, S. T. (1995). Preliminary investigation of Oklahoma's shock incarceration program. *Journal of the Oklahoma Criminal Justice Research Consortium*, 2, 44–49.
- Peters, M. (1996a). Evaluation of the impact of boot camps for juvenile offenders: Denver interim report. Fairfax, VA: US DOJ/ OJJDP. (NCJRS Document Reproduction Service No. 160927)
- Peters, M. (1996b). Evaluation of the impact of boot camps for juvenile offenders: Mobile interim report. Fairfax, VA: US DOJ/ OJJDP. (NCJRS Document Reproduction Service No. 160926)
- Peters, M., Thomas, D., & Zamberlan, C. (1997). *Boot camps for juvenile offenders: Program summary*. Rockville, MD: National Institute of Justice. (NCJRS Document Reproduction Service No. 164258) [Supplemental to Peters, 1996b]
- State of New York Department of Correctional Services Division of Parole (2003). *The Fifteenth Annual Shock Legislative Report*. New York: Department of Correctional Services and the Division of Parole.
- State of New York Department of Correctional Services Division of Parole (2000). *The Twelfth Annual Shock Legislative Report* (Shock Incarceration and Shock Parole Supervision). New York: Division of Parole. [Supplemental to State of New York Department of Correctional Services Division of Parole, 2003]

- State of New York Department of Correctional Services Division of Parole (1996). The Eighth Annual Shock Legislative Report. Albany, New York: Author. [Supplemental to State of New York Department of Correctional Services Division of Parole, 2003]
- Stinchcomb, J. B., & Terry, W. Clinton, III (2001). Predicting the likelihood of rearrest among shock incarceration graduates: moving beyond another nail in the boot camp coffin. *Crime and Delinquency*, 47, 221–242.
- T3 Associates Training and Consulting (2000). *Project Turnaround Outcome Evaluation Final Report* . Ottawa, Ontario, Canada: Author.
- Thomas, D. & Peters, M. (1996). Evaluation of the impact of boot camps for juvenile offenders: Cleveland interim report. Fairfax, VA: US DOJ/ OJJDP. (NCJRS Document Reproduction Service No. 160928)
- Wright, D. T. & Mays, G. L. (1998). Correctional boot camps, attitudes, and recidivism: The Oklahoma experience. *Journal of Offender Rehabilitation*, 28(1/2), 71–87.
- Zhang, S. X. (2000). An Evaluation of the Los Angeles County Juvenile Drug Treatment Boot Camp. (Final Report). Washington, DC: National Institute of Justice.

11 Tables

Table 1: Overall Mean Odds-Ratio by Outcome Type

		95%	C.I.		
Outcome	Mean	Lower	Upper	Q	k^{a}
Any Recidivism (most general)	1.02	0.90	1.14	151.63*	43
Arrest Only	0.96	0.82	1.14	58.44*	23
Conviction Only	1.10	0.96	1.26	82.72^{*}	35
Reinstitutionalization Only	1.11	0.93	1.32	123.98^*	19
All Crime Outcomes ^b	1.00	0.85	1.18	895.17*	43

Note: These are full-information maximum likelihood random effects mean odds-ratios.

^{*} *p* < .05

^a Number of odds-ratios (i.e., number of distinct samples).

^b This analysis made use of all 199 odds-ratios by first computing an average odds-ratio for each of the 43 treatment-comparison contrasts.

Table 2: Mean Odds-Ratio and 95% Percent Confidence Interval by Method Variables

		95%	C.I.	
Method Variable	Mean	Lower	Upper	k ^a
Random Assignment to Conditions				
Yes	0.92	0.61	1.38	4
No	1.03	0.90	1.16	39
Used Matching or Statistical Controls ^b				
Yes	1.04	0.88	1.23	27
No	1.00	0.81	1.22	12
Prospective Research Design				
Yes	1.04	0.88	1.24	20
No	0.96	0.81	1.13	22
Boot Camp Dropouts in Analysis				
Yes	1.06	0.89	1.25	18
No	0.94	0.79	1.11	24
Overall Attrition Apparent				
Yes	0.90	0.67	1.21	7
No	1.04	0.91	1.18	36
Differential Attrition Apparent ^c				
Yes	0.75	0.57	0.99	8
No	1.08	0.96	1.22	35
Nature of the Comparison Group ^c				
Probation	0.56^{*}	0.37	0.84	3
Jail/Prison	1.15	1.00	1.32	17
Probation and Prison	1.03	0.75	1.43	5
Residential treatment	1.00	0.83	1.21	16
Other	0.59^{*}	0.35	0.98	2

Note: These are full-information maximum likelihood random effects mean odds-ratios.

^{*} p < .05 (mean odds-ratio statistically significantly different from 1) a Number of odds-ratios (i.e., number of distinct samples).

^b Excludes random assignment studies.

^c Difference between means statistically significant at p < .05.

Table 3: Mean Odds-Ratio and 95% Percent Confidence Interval by Offender Characteristics

		95%	C.I.	
Offender Characteristic	Mean	Lower	Upper	k^{a}
Gender Mix				
Males Only	1.03	0.90	1.18	34
Males and Females	0.95	0.72	1.26	7
Females Only	0.94	0.51	1.74	2
Juveniles				
Non-violent/non-person crimes	1.04	0.78	1.39	5
Mixed (violent and non-violent)	0.88	0.71	1.10	12
Total	0.94	0.76	1.15	17
Adults				
Non-violent/non-person crimes	1.04	0.82	1.33	9
Mixed (violent and non-violent)	1.06	0.87	1.30	17
Total	1.05	0.91	1.22	26

Notes: These are full-information maximum likelihood random effects mean odds-ratios. None of the moderator analyses (differences between mean odds-ratios) shown in this table were statistically significant.

^a Number of odds-ratios (i.e., number of distinct samples).

Table 4: Mean Odds-Ratio and 95% Percent Confidence Interval by Program Characteristics

			95%	C.I.	
Offender Char	acteristic	Mean	Lower	Upper	k ^a
Aftercare					
Juveniles	Yes	0.94	0.79	1.12	17
	No				_
Adults	Yes	1.07	0.90	1.28	20
	No	0.99	0.71	1.38	6
Academic Edu	cation				
Juveniles	Yes	0.94	0.79	1.12	17
	No				
Adults	Yes	1.08	0.91	1.28	22
	No	0.93	0.63	1.37	4
Vocational Edu	ıcation				
Juveniles	Yes	0.92	0.72	1.18	11
	No	0.96	0.73	1.25	6
Adults	Yes	1.05	0.77	1.42	8
	No	1.06	0.88	1.27	18
Drug Treatmen	nt				
Juveniles	Yes	0.99	0.80	1.22	13
	No	0.84	0.61	1.15	4
Adults	Yes	1.04	0.88	1.23	22
	No	1.16	0.76	1.76	4
Counseling (G	roup and Individual)				
Juveniles ^c	Yes	1.02	0.87	1.21	14
	No	0.68^{*}	0.51	0.92	3
Adults	Yes	1.16	0.94	1.42	14
	No	0.95	0.76	1.19	12
Rehabilitative	Focus				
Juveniles	Secondary	0.88	0.68	1.15	8
	Primary	0.99	0.77	1.27	9
Adults	Secondary	0.90	0.70	1.17	11
	Primary	1.14	0.95	1.38	15

Note: These are full-information maximum likelihood random effects mean odds-ratios.

^{*} p < .05 (mean odds-ratio statistically significantly different from 1)

^a Number of odds-ratios (i.e., number of distinct samples).

^b Excludes random assignment studies.

^c Difference between means statistically significant at p < .05.

Table 5: Method Variables by Study

	Random	Matching or	Prospective	Dropouts	Overall	Differential
Author & Year	Assignment	StatControls	Design	Included	Attrition	Attrition
Aloisi & LeBaron, 2001	no	ou	yes	ou	ou	no
Austin, Jones, & Bolyard, 1993	no	no	yes	yes	no	no
Boyles, Bokenkamp, & Madura, 1996	no	ou	yes	no	yes	yes
Burns & Vito, 1995	no	yes	ou	no	yes	yes
CA Dept. of the Youth Authority, 1997	yes	no	yes	yes	no	ou
Camp & Sandhu, 1995	no	yes	ou	yes	no	ou
Farrington et al. (Colchester), 2001	no	no	yes	yes	yes	ou
Farrington et al. (Thron Cross), 2001	no	yes	yes	yes	no	ou
Fl. Dept. of JJ (Bay Co.), 1997	no	yes	no	no	no	ou
Fl. Dept. of JJ (Leon Co.), 1996	no	yes	ou	no	no	ou
Fl. Dept. of JJ (Manatee Co.), 1996	ou	yes	ou	no	no	ou
Fl. Dept. of JJ (Martin Co.), 1997	no	yes	ou	no	no	ou
Fl. Dept. of JJ (Pinellas Co.), 1996	no	yes	ou	no	no	ou
Fl. Dept. of JJ (Polk Co., Boys), 1997	no	yes	no	no	no	ou
Fl. Dept. of JJ (Polk Co., Girls), 1997	ou	yes	ou	no	yes	ou
Flowers, Carr, & Ruback 1991	ou	yes	ou	no	ou	ou
Gransky & Jones, 1995	ou	no	ou	yes	no	ou
Harer & Klein-Saffran, 1996	ou	yes	ou	yes	ou	ou
Jones, 1996	ou	ou	ou	no	ou	ou
Jones, 1997	no	yes	no	yes	no	no
Jones (FY91-93), 1998	ou	ou	ou	no	yes	ou
Kempinem & Kurlychek, 2001	ou	yes	ou	no	no	ou
Mackenzie, et al. 1997	ou	yes	ou	yes	ou	ou

(continued on next page)

Table 5: Method Variables by Study

Author & Year	Random Assignment	Matching or StatControls	Prospective Design	Dropouts Included	Overall Attrition	Differential Attrition
MacKenzie & Souryal (Florida), 1994	no	yes	yes	yes	ou	no
MacKenzie & Souryal (Georgia), 1994	no	yes	yes	no	ou	yes
MacKenzie & Souryal (Illinois), 1994	no	yes	yes	yes	ou	no
MacKenzie & Souryal (Louisiana), 1994	no	yes	yes	yes	ou	no
MacKenzie & Souryal (New York), 1994	no	yes	yes	yes	no	ou
MacKenzie & Souryal (Oklahoma), 1994	ou	yes	yes	yes	no	ou
MacKenzie & Souryal (S.C., New), 1994	no	yes	yes	no	no	yes
MacKenzie & Souryal (S.C., Old), 1994	no	yes	yes	ou	no	yes
Marcus-Mendoza (Men), 1995	no	no	a	а	ou	no
NY DCS (00-01 Releases), 2003	no	no	no	yes	ou	no
NY DCS (88-99 Releases), 2003	ou	ou	ou	yes	ou	ou
NY DCS (99-00 Releases), 2003	no	no	no	yes	ou	ou
Peters (Denver, CO), 1996a	yes	yes	yes	no	yes	yes
Peters (Mobile, AL), 1996b	yes	yes	yes	no	no	yes
Stinchcomb & Terry, 2001	ou	yes	ou	no	ou	ou
T3 Associates, 2000	no	yes	yes	yes	no	ou
Thomas & Peters, 1996	yes	yes	yes	no	ou	ou
Wright & Mays, 1998	ou	yes	ou	no	ou	ou
Zhang (matched comparison), 2000	ou	yes	yes	no	ou	ou
Zhang (unmatched comparison), 2000	ou	ou	yes	no	yes	yes

Table 6: Sample Variables by Study

Author & Year	Age	Violent Offenses	Gender Mix
Aloisi & LeBaron, 2001	juvenile	no	male
Austin, Jones, & Bolyard, 1993	adult	no	male
Boyles, Bokenkamp, & Madura, 1996	juvenile	no	male
Burns & Vito, 1995	adult	yes	male
CA Dept. of the Youth Authority, 1997	juvenile	yes	male
Camp & Sandhu, 1995	adult	no	female
Farrington et al. (Colchester), 2001	adult	no	male
Farrington et al. (Thron Cross), 2001	adult	no	male
Fl. Dept. of JJ (Bay Co.), 1997	juvenile	no	male
Fl. Dept. of JJ (Leon Co.), 1996	juvenile	no	male
Fl. Dept. of JJ (Manatee Co.), 1996	juvenile	no	male
Fl. Dept. of JJ (Martin Co.), 1997	juvenile	no	male
Fl. Dept. of JJ (Pinellas Co.), 1996	juvenile	no	male
Fl. Dept. of JJ (Polk Co., Boys), 1997	juvenile	no	male
Fl. Dept. of JJ (Polk Co., Girls), 1997	juvenile	no	female
Flowers, Carr, & Ruback 1991	adult	no	male
Gransky & Jones, 1995	adult	yes	male
Harer & Klein-Saffran, 1996	adult	no	male
Jones (FY91-93), 1998	adult	no	male/female
Jones, 1996	adult	no	male/female
Jones, 1997	adult	no	male
Kempinem & Kurlychek, 2001	adult	no	male/female
MacKenzie & Souryal (Florida), 1994	adult	no	male
MacKenzie & Souryal (Georgia), 1994	adult	no	male
MacKenzie & Souryal (Illinois), 1994	adult	no	male
MacKenzie & Souryal (Louisiana), 1994	adult	yes	male
MacKenzie & Souryal (New York), 1994	adult	yes	male
MacKenzie & Souryal (Oklahoma), 1994	adult	no	male
MacKenzie & Souryal (S.C., New), 1994	adult	no	male
MacKenzie & Souryal (S.C., Old), 1994	adult	no	male
Mackenzie, et al. 1997	juvenile	no	male
Marcus-Mendoza (Men), 1995	adult	yes	male
NY DCS (00-01 Releases), 2003	adult	yes	male/female
NY DCS (88-99 Releases), 2003	adult	yes	male/female
NY DCS (99-00 Releases), 2003	adult	yes	male/female
Peters (Denver, CO), 1996a	juvenile	yes	male
Peters (Mobile, AL), 1996b	juvenile	yes	male
Stinchcomb & Terry, 2001	adult	no	male/female
T3 Associates, 2000	juvenile	no	male

(continued on next page)

Table 6: Sample Variables by Study

Author & Year	Age	Violent Offenses	Gender Mix
Thomas & Peters, 1996	juvenile	no	male
Wright & Mays, 1998	adult	yes	male
Zhang (matched comparison), 2000	juvenile	yes	male
Zhang (unmatched comparison), 2000	juvenile	yes	male

Table 7: Treatment Variables by Study

						Rehabilitative
Author & Year	Aftercare	Education	Vocational	Drug	Counseling	Focus
Aloisi & LeBaron, 2001	yes	yes	no	ou	yes	secondary
Austin, Jones, & Bolyard, 1993	yes	yes	ou	yes	yes	primary
Boyles, Bokenkamp, & Madura, 1996	yes	yes	ou	ou	ou	secondary
Burns & Vito, 1995	yes	yes	ou	yes	ou	secondary
CA Dept. of the Youth Authority, 1997	yes	yes	ou	yes	yes	primary
Camp & Sandhu, 1995	yes	yes	ou	yes	ou	primary
Farrington et al. (Colchester), 2001	no	yes	yes	ou	ou	primary
Farrington et al. (Thron Cross), 2001	no	yes	yes	yes	yes	primary
Fl. Dept. of JJ (Bay Co.), 1997	yes	yes	yes	yes	yes	secondary
Fl. Dept. of JJ (Leon Co.), 1996	yes	yes	yes	no	yes	primary
Fl. Dept. of JJ (Manatee Co.), 1996	yes	yes	yes	yes	yes	primary
Fl. Dept. of JJ (Martin Co.), 1997	yes	yes	yes	yes	yes	secondary
Fl. Dept. of JJ (Pinellas Co.), 1996	yes	yes	yes	yes	yes	secondary
Fl. Dept. of JJ (Polk Co., Boys), 1997	yes	yes	yes	yes	yes	primary
Fl. Dept. of JJ (Polk Co., Girls), 1997	yes	yes	yes	yes	yes	secondary
Flowers, Carr, & Ruback 1991	yes	ou	ou	ou	ou	secondary
Gransky & Jones, 1995	no	ou	ou	yes	yes	primary
Harer & Klein-Saffran, 1996	yes	yes	ou	yes	ou	primary
Jones (FY91-93), 1998	yes	yes	yes	yes	yes	primary
Jones, 1996	yes	ou	yes	yes	yes	secondary
Jones, 1997	ou	yes	yes	yes	yes	secondary
Kempinem & Kurlychek, 2001	yes	yes	yes	yes	yes	primary
MacKenzie & Souryal (Florida), 1994	yes	yes	ou	yes	yes	secondary
					(0000	J 222 22 422 22 L

(continued on next page)

Table 7: Treatment Variables by Study

						Rehabilitative
Author & Year	Aftercare	Education	Vocational	Drug	Counseling	Focus
MacKenzie & Souryal (Georgia), 1994	yes	ou	ou	ou	no	secondary
MacKenzie & Souryal (Illinois), 1994	yes	yes	ou	ou	yes	primary
MacKenzie & Souryal (Louisiana), 1994	yes	yes	ou	yes	yes	primary
MacKenzie & Souryal (New York), 1994	yes	yes	ou	yes	yes	primary
MacKenzie & Souryal (Oklahoma), 1994	yes	yes	ou	yes	ou	secondary
MacKenzie & Souryal (S.C., New), 1994	yes	yes	ou	yes	ou	secondary
MacKenzie & Souryal (S.C., Old), 1994	yes	yes	ou	yes	ou	secondary
Mackenzie, et al. 1997	yes	yes	yes	yes	yes	primary
Marcus-Mendoza (Men), 1995	yes	yes	ou	yes	yes	primary
NY DCS (00-01 Releases), 2003	yes	yes	ou	yes	ou	primary
NY DCS (88-99 Releases), 2003	yes	yes	ou	yes	ou	primary
NY DCS (99-00 Releases), 2003	yes	yes	ou	yes	ou	primary
Peters (Denver, CO), 1996a	yes	yes	yes	ou	ou	secondary
Peters (Mobile, AL), 1996b	yes	yes	yes	yes	yes	secondary
Stinchcomb & Terry, 2001	no	yes	yes	yes	yes	secondary
T3 Associates, 2000	yes	yes	ou	yes	ou	primary
Thomas & Peters, 1996	yes	yes	yes	yes	yes	primary
Wright & Mays, 1998	ou	yes	yes	yes	yes	secondary
Zhang (matched comparison), 2000	yes	yes	ou	yes	yes	primary
Zhang (unmatched comparison), 2000	yes	yes	no	yes	yes	primary

12 Figures

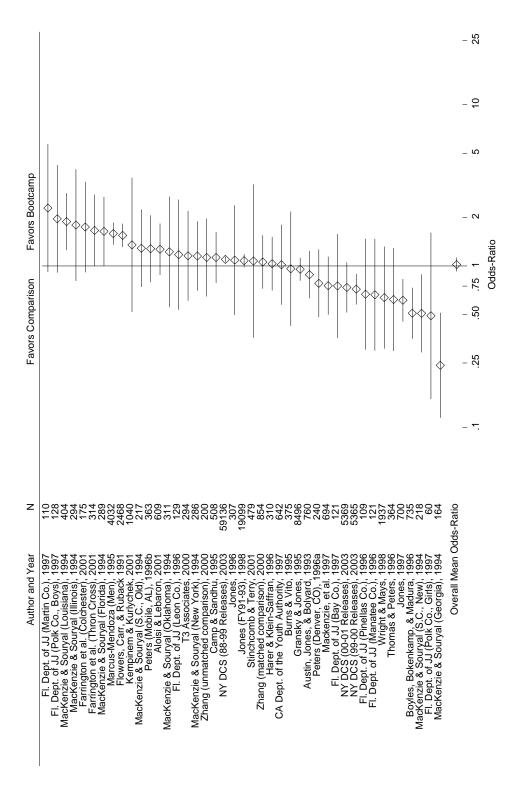


Figure 1: Odds-Ratio and 95% Confidence Interval for Any Recidivism (most general outcome)

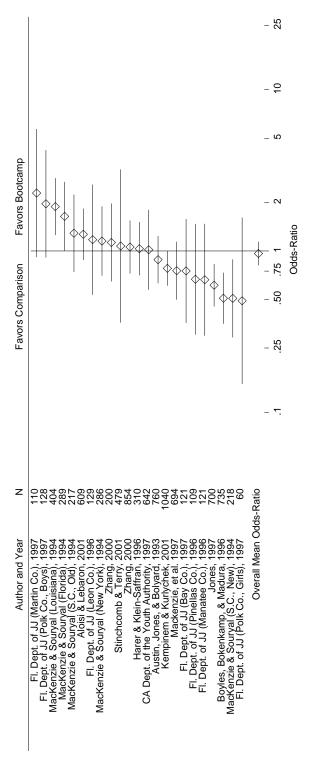


Figure 2: Odds-Ratio and 95% Confidence Interval for Arrest Only Outcome Measures

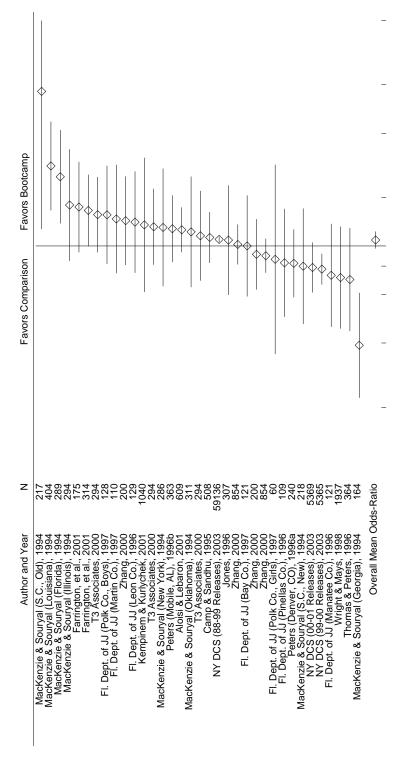


Figure 3: Odds-Ratio and 95% Confidence Interval for Conviction Only Outcome Measures

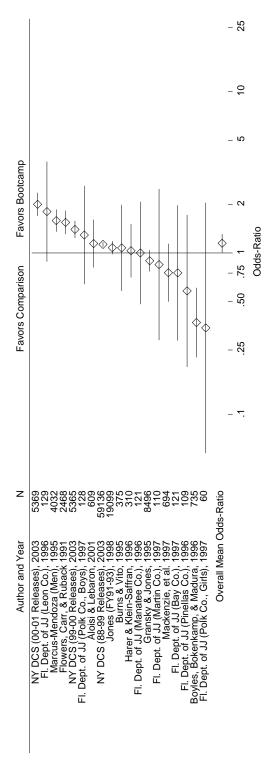


Figure 4: Odds-Ratio and 95% Confidence Interval for Reinstitutionalization Outcome Measures

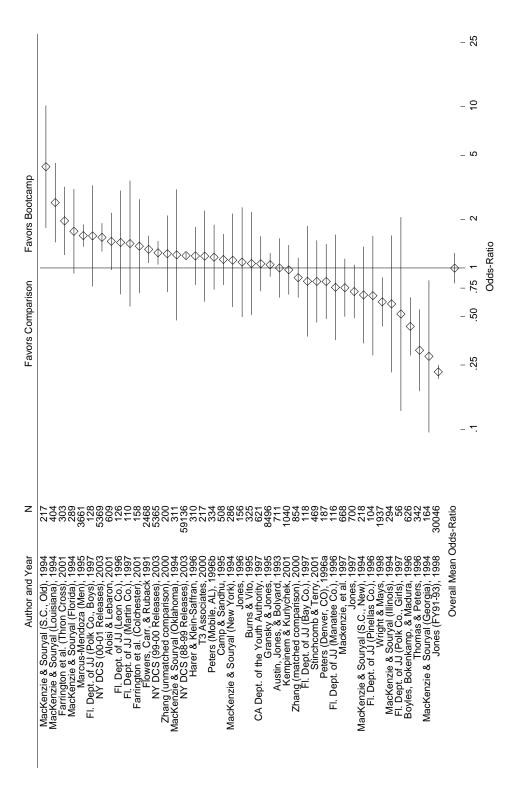


Figure 5: Odds-Ratio and 95% Confidence Interval for All Crime Outcome Measures (composite)